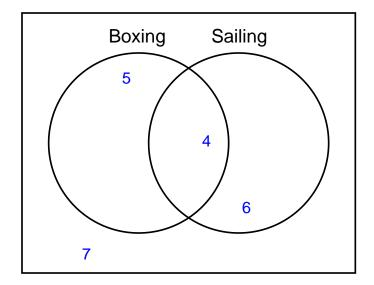
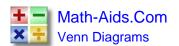
Name :	 Score :
Teacher ·	Date ·

## **Answer the Questions Based on the Venn Diagram**



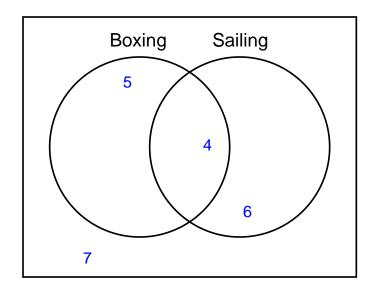
- 1) How many students like Boxing?
- 2) How many students like Boxing or Sailing? \_\_\_\_\_
- 3) How many students like Sailing? \_\_\_\_\_
- 4) How many students do not like Sailing? \_\_\_\_\_
- 5) How many students do not like either Boxing or Sailing?
- 6) How many students like both Boxing and Sailing? \_\_\_\_\_
- 7) How many students do not like Boxing?
- 8) How many students do not like both Boxing and Sailing?
- 9) How many students only like Sailing?
- 10) How many students only like Boxing?



Name : \_\_\_\_\_ Score : \_\_\_\_\_

Teacher: \_\_\_\_\_ Date:

## **Answer the Questions Based on the Venn Diagram**



- 1) How many students like Boxing? 9
- 3) How many students like Sailing? \_\_\_\_10
- 4) How many students do not like Sailing? 12
- 5) How many students do not like either Boxing or Sailing? \_\_\_\_7
- 6) How many students like both Boxing and Sailing? \_\_\_4
- 7) How many students do not like Boxing? \_\_\_\_\_\_\_
- 8) How many students do not like both Boxing and Sailing? \_\_\_\_18
- 9) How many students only like Sailing? \_\_\_\_6
- 10) How many students only like Boxing? \_\_\_\_\_